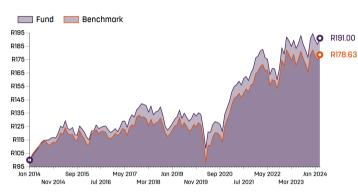


## Fund Information

Fund Objective	Medium to long-term capital growth, through investments in selected shares across all industry groups as well as across the range of large, mid and smaller cap shares, with a risk / return profile comparable with that of the overall JSE equities market.
Fund Manager	Hollard Investment Managers (Pty) Ltd
Class Launch Date	23 January 2014
Total Fund Size	R 557 965 959
ASISA Fund Sector	South African - Equity - General
Benchmark	Median of Sector
Pension Fund Act Reg 28	Not compliant
Income Distribution Dates	Semi annually (Feb and Aug)
Investment Horizon	Long term - 7 year rolling periods or longer
Codes	JSE: HPEFB   ISIN: ZAE000182747
Price Per Unit	151.83 cents
Risk Rating	Aggressive

### Performance

#### Value of R100 invested at inception and all distributions reinvested



Performance Period (%)	Fund	Benchmark
1 month	2.50	2.24
3 months	-1.81	-1.99
Year to date	-1.81	-1.99
1 year	3.33	2.35
3 years annualised	7.22	6.89
5 years annualised	7.60	7.12
7 years annualised	6.30	5.84
10 years annualised	6.12	5.32
Since inception annualised (122 months)	6.57	5.87
Since inception cumulative (122 months)	91.00	78.63
Annualised total return is the geometric average return earned by the fu	und each year, over a giver	period. Annualised

return is calculated for periods greater than 12 months.

Statistics (Since Inception)	Fund	Benchmark
Monthly standard deviation annualised (%)	12.20	12.64
Positive months (%)	59.02	57.38
Maximum drawdown (%)	-23.50	-26.57
Outperformance annualised (%)	0.70	
Months outperformed benchmark (%)	54.10	
Highest Annual Performance (%) *	42.59	49.13
Lowest Annual Performance (%) **	-17.94	-22.56

Highest or lowest consecutive 12-month returns since inception. This is a measure of how much the Fund and the benchmark returns have varied per rolling 12-month period

- Fund's highest 12-month return ending 31 March 2021 Benchmark's highest 12-month return ending 31 March 2021 Fund's lowest 12-month return ending 31 March 2020 Benchmark's lowest 12-month return ending 31 March 2020

# Investment Mandate

The fund's investment policy requires that:

- > At least 55% of assets to be invested in South African markets
- > Up to 45% of assets may be invested outside of South Africa
- Up to 10% of assets invested outside of South Africa may be invested in Africa (ex SA)
- > At least 80% of assets to be invested in equity securities

## **Investor Profile**

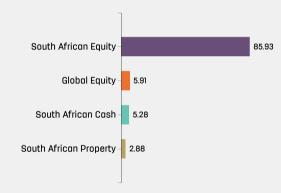
This fund is suitable for those investors who:

- > Seek exposure to JSE-listed equities to provide long-term capital growth
- Are comfortable with stock market fluctuation (i.e. short to medium term volatility)
- > Are prepared to take on the risk of capital loss
- Wish to use the Fund as an equity "building block" in a diversified multiasset class portfolio

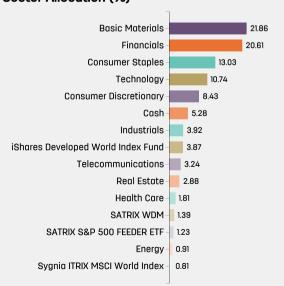
## Fees & Expenses (%)

Total Investment Charge (incl. VAT period end 31 Dec 2023)	1.41
Total Expense Ratio	1.31
Transaction Cost	0.10
Initial Management Fee (excl. VAT)	0.00
Annual Management Fee (excl. VAT)	0.90
Performance Fees	N/A

# Asset Allocation (%)



# Sector Allocation (%)



Source: Morningstar & Hollard Investments



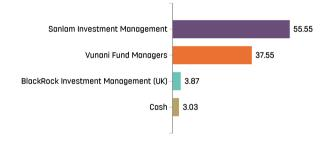
# Top Holdings (%)

Naspers Limited	6.77
Compagnie Fin Richemont	4.30
British American Tobacco Plc	4.20
Firstrand Limited	4.15
iShares Developed World Index Fund	3.87
Prosus NV	3.72
Anglo American Plc	3.71
Standard Bank Group Limited	3.40
BHP GROUP LIMITED	3.31
Gold Fields Limited	3.22
Other	59.34
Total	100.00

### Income Distributions last 12 months (cents per unit)

Month	Dividends	Interest	Total
Feb 2024	1.983	0.188	2.142
Aug 2023	2.211	0.184	2.385
Total	4.194	0.373	4.527

# Underlying Manager Allocation (%)



## Fund Managers

#### Ashveena Teeluckdharry-Khusial, CFA CAIA

#### **Chief Investment Officer**

Ashveena manages the Hollard Prime Unit Trust Funds and oversees the investment process. She is responsible for the asset allocation, manager research, nortfolio construction and monitoring of the Hollard Prime Unit Trust Funds. Ashveena joined Hollard Investments in May 2015 from Liberty Financial Solutions where she managed the Liberty shareholder investment portfolio. Ashveena started her career at PPS Investments.



## Conlias Mancuveni, FRM MBA

#### **Head: Implemented Portfolio Solutions**

Conlias co-manages the Hollard Prime unit trust range with responsibilities for asset allocation, manager research, portfolio construction and monitoring. He has over 15 years' experience in investment management. Conlias has also spent time in Australia where he was a Senior Investment Consultant for National Australia Bank, managing discretionary multi-asset portfolios and providing consulting services to institutional and high networth clients. He first joined Hollard Investments in March 2013, from PPS Investments where he was a Senior Investment Analyst.



### **Contact Information**

Investment Manager	Hollard Investment Managers (Pty) Ltd
Company Registration	1997/001696/07
Client Service	0860 202 202
Fax	011 351 3816
Email	customercare@hollardinvestments.co.za
Website	www.hollard.co.za/unit-trust-funds

### Statutory Disclaimer & Notes

Statutory Discialmer & Notes

This is a minimum disclosure document. Collective investment Schemes in Securities are generally medium to long term investments. The value of participatory interests may go down as well as up and the manager does not provide any guarantee either with respect to the capital or the return of a partfolio, Past performance is not necessarily an indication of future performance. CIS's are trained at ruling prices and can engage in borrowing and scrip lending. Different classes of units apply to these portfolios and are subject to different fees and charges. A schedule of fees and charges and maximum commissions is available on request from the manager. The manager has a right to close portfolios to new investors in order to manage them more efficiently in accordance with their mandates. Commission and incentives may be paid and if so, would be included in the overall costs. Forward pricing is used. The manager may borrow up to 10% of the market value of the portfolio to bridge insufficient liquidity. Investment performance is for illustrative purposes only and is calculated by taking actual initial fees and all angoing fees into account for the amounts shown and reinvesting all income on the reinvestment date. Actual investment performance will differ based on the initial fees applicable, the actual investment date and the date of reinvestment of income and dividend withholding tax. Performance is calculated for the portfolio as well as that of the individual investor. Dealing prices are calculated on a net asset value and auditor's fees, bank charges and trustee fees are levied against the portfolios. The manager retains full legal responsibility for the third-party-named portfolio. The daily cut off time is 14:00 for trades and the valuation point is 17:00. Prices are published on Finswitch by 10:00 daily and are also available on the Hollard Investments website. Although reasonable steps have been taken to ensure the validity and accuracy of the information in this document, Prime d

Sub-Delegated Manager Contact Details:
Vunani Fund Managers (Pty) Ltd: (T) 021 670 4900 (E) info@vunanifm.co.za
Sanlam Investment Management (Pty) Ltd: (T) 0860 100 266 (E) service@sanlaminvestments.com
Underlying Portfolio Manager Contact Details: BlackRock Investment Management (UK): (T) +44 131 472 7200 (London Offices)

Issued Date: 16-Apr-2024